International Journal of Advanced Research in Computer and Communication Engineering



ICITCSA 2017

Pioneer College of Arts and Science, Coimbatore Vol. 6, Special Issue 1, January 2017



Intelligent Tutoring System for Teaching Java

R. SIVARASAN¹, Dr.G.P.RAMESHKUMAR²

Assistant Professor, Dept. Computer Science, Govt Arts College, Kulithalai^{1,2}

Abstract: An Intelligent Tutoring System is based on cognitive learning theory which is a learning theory interested in how information organizes in human's memory. ITS are intelligent programs which know what, how and whom they will teach so computer play an important part in education and instruction aims are performed and suggested in this work. In this paper described of ITSs in educational application and demonstrate used modules in ITSs. In Intelligent Tutoring System, using Pre-quiz evaluation the knowledge level of the student is measured by asking objective type question to the student. And the system automatically allots and registers the details of the student according to their performance level. According to the level of the student allotted by the system, the study material is provided. In this system the student level is categorized into three sections, beginner level, average level and excellent level. In this system, tutor is registered by the administrator; this system has monitored all the apparition has based on student Id, who help in managing quiz creation for evaluation purpose and study material creation according to each level of student. And Student can also ask any queries or doubts to the tutor for any clarification. To clarify important terms in a concept, this system automates the key terms will search expand and definition by matching with the database, whenever the students move to the curser on the keyword. The server show immediately the keyword expands and also illustration. In advance this system provides solution student immediately because the tutor also available on another side, which helps the student to have searched with the study material with any keyword terms. The quiz evaluation each phase of section is made, which helps the student to know their level if they perform well they are upgraded. Reports are also managed by this system.

Keyword: Intelligent Tutoring System, Student, Java, learning

I. INTRODUCTION

Nowadays beside computer has come into our life, learning, independent from time and place, is implemented in an effective structure, since many studies are consummated education is implemented in a structure which takes into account. Benefits of the qualities include being more effective, qualified and independent from time and place. In order to develop the software's that present students effective instruction methods and provide education with being adapted to students, studies are carried out. Intelligent Tutoring Systems (ITSs) are tutoring systems which form using artificial intelligence (AI) techniques in computer programs to facilitate instruction.

In every teaching strategy approach of a learning process involves an entity that performs the learning phase and another phase of entity that teaches the latter. Based on real-class room situation, that can be referred to as the-student and the —tutor, respectively; using this approach a framework of a tutorial system for the student is made to evaluate their performance to maximize the learning curve.

This system manages the student level as three sections, as beginner level, average level and excellent level. The knowledge of student is evaluated while entering into the system and accordingly the study material are provided to the student. The evaluation knowledge is made objective based approach. The allocation of student level is made by the system based on their performance level, If the student secures more than 80%, the system allocates them to expert level, if the student secures below 80% and above 60%, the system allocates them to average level, If the student secures below 60% and above 40% the system allocates them to beginner level, If the student fails in the pre-quiz evaluation, the system allocates them to starter level and accordingly the teaching are provided, the study material are classified and are taught by the system. The main motto of this system is to optimize the skill of the students ranging from starter to expert level.

In this system, tutor is registered by the administrator; this system has monitored all the apparition has based on student Id, who help in managing quiz creation for evaluation purpose and study material creation according to each level of student. And Student can also ask any queries or doubts to the tutor for any clarification.

To clarify important terms in a concept, this system automates the key terms will search expand and definition by matching with the database, whenever the students move to the curser on the keyword. The server show immediately the keyword expands and also illustration.

- It tracks the student performance; in fact this system cares for the learner to improve their skills.
- Perform control over question and answers to display randomized question.

International Journal of Advanced Research in Computer and Communication Engineering



ICITCSA 2017

Pioneer College of Arts and Science, Coimbatore Vol. 6, Special Issue 1, January 2017



Models the student learning using different strategyMethods

students and tutor to have interaction with each other.

Enhance search helps the student to do, find solution immediately.

II.INTELLIGENT TUTORING SYSTEM

An Intelligent tutoring system (ITSs) are education systems which aim at high qualified and operational education. by this aim. try to provide an individual atmosphere for a student as if he is in one to one interaction with a professional educator, present necessary resources in time which are adapted according to individuals and in which the applications that prevent the student from being lost are developed in a Database. In other words, ITSs are computer systems which know what, how, to whom it will teach and are designed by benefiting from within techniques that take place in common formation of AI [1].

An intelligent tutoring system has the following as inputs:

- Prior knowledge, provided by the agent designer, about the subject matter being taught, teaching the students.
- Past experience, which the tutoring system has acquired by interacting with students, about what errors students make, how many examples it takes to learn something, and what students forget. This can be information about students in general or about a particular student.
- Preferences about the importance of each topic, are often complex trade-offs among these.
- Observations of student's test а non- interaction) with the system. Students can also ask questions or provide new examples with which they want help.

The output of the tutoring system is the information presented to the student, tests the students should take. answers to questions, and reports to parents and teachers.

2.1 Structure of Intelligent Tutoring System

Intelligent tutoring systems consist of four basic components based on a general consensus amongst researchers

- 3) Tutoring Model 1) Domain model
- Student Model 4) User Interface Model 2)

2.1.1 Domain model

The key feature that distinguishes a knowledge communication system from standard ITS on the An effectiveness of this system is that it enables Domain Expertise dimension is that the representation of the subject matter is not merely a set of static frames, but actually is a dynamic model of the domain knowledge and a set of rules by which the system can "reason." These systems have their roots in expert systems research (such as medical diagnostic or electronic troubleshooting systems) and have the ability to generate multiple correct sets of solutions, rather than a single idealized expert solution.

2.1.2Studet Models

The student model can be thought of as an overlay on the domain model. It is considered as the core component of an ITS paying special attention to student's cognitive and affective states and their evolution as the learning process advances. As the student works stepby-step through their problem solving process the system engages in a process called model tracing. Anytime the student model deviates from the domain model the system identifies, or flags, that an error has occurred.

2.1.3 TutoringModel

strategies, possible errors, and misconceptions of The tutor model accepts information from the domain and student models and makes choices about tutoring strategies and actions. At any point in the problemsolving process the learner may request guidance on what to do next, relative to their current location in the model. In addition, the system recognizes when the learner has deviated from the production rules of the model and provides timely feedback for the learner, resulting in a shorter period of time to reach proficiency with the targeted skills. The tutor model may contain several the level of achievement of the student that is hundred production rules that can be said to exist in one desired, and costs associated with usability. There of two states, learned or unlearned. Every time a student successfully applies a rule to a problem, the system updates a probability estimate that the student has results learned the rule. The system continues to drill students and observations of the student's interaction (or on exercises that require effective application of a rule until the probability that the rule has been learned reaches at least 95% probability.

2.1.4 User Interface model

The interface allows communication between the student and the other aspects of the ITS. Here, research from the human factors and software design disciplines is applicable, but the pedagogical implications of and ITS interface must also be considered. Wenger suggests that the goal of knowledge communication requires that the interface contain a discourse model to resolve ambiguities in the student responses. Since the learner is most likely to provide incomplete or contradictory responses when stymied, providing a properly supportive response that can advance the diagnostic

International Journal of Advanced Research in Computer and Communication Engineering



ICITCSA 2017

Pioneer College of Arts and Science, Coimbatore



Vol. 6, Special Issue 1, January 2017

process is important. This helps the ITS avoid redundant presentations and enhances instruction. For example, SOPHIE is explicitly designed to search through its knowledge database and compare it with the student answers for a "close" match when attempting to recover from unexpected student responses.

Classification of Student Learning Processes

To learn is to acquire knowledge or skill. Learning also may involve a change in attitude or behavior. Children 3.2 Sensitization learn to identify objects at an early age; teenagers may Sensitization is an example of non-associative learning learn to improve study habits; and adults can learn to in which the progressive amplification of a response solve complex problems. Pilots and maintenance technicians (AMTs) need to acquire the al., 1995)[citation needed]. An everyday example of this higher levels of knowledge and skill, including the mechanism is the repeated tonic stimulation of ability to exercise judgment and solve problems. The peripheral nerves that will occur if a person rubs his arm challenge for the aviation instructor is to understand how continuously. After a while, this stimulation will create people learn, and more importantly, to be able to apply a warm sensation that will eventually turn painful. The that knowledge to the learning environment. This pain is the result of the progressively amplified synaptic handbook is designed as a basic guide to educational response of the peripheral nerves warning the person that psychology. This chapter addresses that branch of the psychology directly concerned with how people learn [8]. Sensitization is thought to underlie both adaptive as well

Human learning may occur as part of education, personal development, schooling, or training. It may be goal- 3.3 Habituation oriented and may be aided by motivation. The study of In psychology, habituation is an example of nonhow learning occurs is part of Neuropsychology, associative learning in which there is a progressive educational psychology, learning theory, and pedagogy. diminution of behavioral response probability with Learning may occur as a result of habituation or classical repetition stimulus. An animal first responds to a conditioning, seen in many animal species, or as a result stimulus, but if it is neither rewarding nor harmful the of more complex activities such as play, seen only in animal reduces subsequent responses. One example of relatively intelligent animals. Learning may occur this can be seen in small song birds-if a stuffed owl consciously or without conscious awareness. Learning (or similar predator) is put into the cage, the birds that an aversive event can't be avoided nor escaped initially react to it as though it was a real predator. Soon being called learned helplessness. There is evidence for the birds react less, showing habituation. If another human behavioral learning prenatally, in which stuffed owl is introduced (or the same one removed habituation has been observed as early as 32 weeks into and re-introduced), the birds react to it again as though it gestation, indicating that the central nervous system is was a predator, demonstrating that it is only a very sufficiently developed and primed for learning and specific stimulus that is habituated to (namely, memory to occur very early on in development.

Play has been approached by several theorists as the first form of learning. Children experiment with the world, learn the rules, and learn to interact through play. Lev Vygotsky agrees that play is pivotal for children's development, since they make meaning of their environment through play.[2] 85 percent of brain This system focused on making an adaptive approach to development occurs during the first five years of a student teaching strategy by intelligent tutoring system child's life. The context of conversation based on moral for educational knowledge based approach. The main reasoning offers some proper observations on the benefit with this new modeling involves a multilevel responsibilities of parents.

III. TYPES OF THE STUDENT LEARNING

3.1 Process Associative learning

Associative learning is the process by which an association between two stimuli or a behavior and a stimulus is learned. The two forms of associative learning are classical and operant conditioning. In the former a previously neutral stimulus is repeatedly presented together with a reflex eliciting stimulus until eventually the neutral stimulus will elicit a response on its own. In operant conditioning a certain behavior is either reinforced or punished, which results in an altered probability that the behavior will happen again. Honeybees display associative learning through the proboscis extension reflex paradigm.

aviation follows repeated administrations of a stimulus (Bell et stimulation is harmful.[clarification needed] as maladaptive learning processes in the organism.

one particular unmoving owl in one place). Habituation has been shown in essentially every species of animal, as well as the large protozoan Stent or ceruleans.

IV. MODELING INTELLIGENT TUTORING SYSTEM FOR TEACHING JAVA

learning strategy in which student can learn only one subject for JAVA in learning [11]. Each section is categorized and according to the level of the student the teaching is provided by the system.

The modeling of students involves pre-evaluation of quiz to identify the level of the student. And accordingly the level of student is categorized and lessons are taught by the system.

International Journal of Advanced Research in Computer and Communication Engineering



ICITCSA 2017

Pioneer College of Arts and Science, Coimbatore



The main objective of the system is to optimize the learning ability of the student and to interactive approach with the tutor helps managing chapters and improves teaching strategy with the student. More over search 5.3 learning techniques are incorporated which the system helps the After the completing the student quiz program, the student to learn keyword terms for word. In addition, subject material view the student based on quiz test the search technique, this system provides instant performance. The quiz testing not only for entry information for some word by providing meaningful Level it's also for after learning for each concept will information and also the illustration of on the keyword test the level. In case the performance is increase or terms with balloon tips.

supports learning. It helps in managing the chapter topics then only go to the next concept. and quiz preparation and learning material from the level based for the student. Any queries or doubts regarding the topics can be asked to tutor. And the tutor has suddenly replay based on student id. Student also view the reports history for date wise, how many time interaction queries and get answers from the tutor, The intelligent tutoring system for educational knowledge based approach is managed with four sections of modules, such as below

STUDENT MODULE

New User Registration Student Evaluation Learning

TUTORING MODULE

Beginner level Average level Expert level

EXPERT MODULE

Quiz Module Evaluation module Chapter Quiz Module ToolTip Module

USER INTERFACE MODULE Queries Interface

Quiz Interface Chapter Quiz Module

V. STUDENT MODULE

5.1 New User Registration module

The new student entered ITS first collected the student details and stored in the database, such as name, DOB, father name, qualification, occupation, Mobile no, profile photos and password. After completing the registration process the server generated the user id Automatically. This is used as a reference in the learning process by the system.

5.2Student Evaluation

The evaluation for student entry level is made by this The expert module references and expert or domain model system. In which several concepts collected Question and



answer with multiple choices are prepared from the concept, which are shown randomly to the student and evaluated the student level by the system.

decrease the system will automatically. Re-learning the This system can be used in any kind of environment the sme concept, up to the performance reach excellent level



VI. TUTORING MODULE

This module contains the information which includes tutoring strategies and tactics which are stored in student module and which will be used for student's qualities. Tutor module provides the necessary information so that tutoring aims can be achieved. This module must have control over the choices and sequencing of subject materials which will be showed students. Besides, it will answer students' questions properly and will present the needed help when they solve a problem or perform their skills.. As a teaching strategy, the student is first evaluated with per-quiz evaluation module. And according to the score, the student level is allocated by the system. Student level. In which the system uses in to evaluate the student level for each chapter. The student level based though the subject material for each chapter.

If the student secures more than 80%, the system allocates them to expert level, if the student secures below 80% and above 60%, the system allocates them to intermediate level, If the student secures below

60% and above 40% the system allocates them to beginner level, If the student fails in the pre-quiz evaluation, the system allocates them to starter level and accordingly the teaching are provided [6] [13].

VII. EXPERT MODULE

consists of a description of the knowledge or behaviors

International Journal of Advanced Research in Computer and Communication Engineering



ICITCSA 2017

Pioneer College of Arts and Science, Coimbatore Vol. 6, Special Issue 1, January 2017



is teaching, often an expert system cognitive model [14].

7.1Evaluation module

The evaluation for student entry level is made by this system. In which several concepts collected Question and answer with multiple choices are prepared from the concept, which are shown randomly to the student and are evaluating the student level by the system.

7.2ChapterQuiz Module

A separate section of chapters with question and answers are managed by the system according to each.

7.3 ToolTip Module

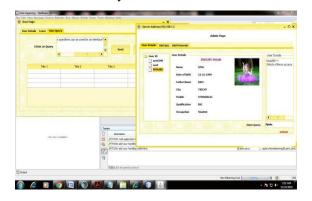
To clarify important terms in a chapter, this system automates the key terms will search expand and definition by matching with the database, whenever the student move to the curser on the keyword. The server shows the keyword expand and also illustration immediately.

VIII. USER INTERFACE MODULE

The user interface module is the communicating component of the ITSs which controls the interaction between the student and the system. In both directions, it translated between the system's internal representation and an interface language that is understandable to the student.

8.1Queries Interface

The student learning for a separate concept wise, at a time the student can't understand for some technical word. So they are sending to the queries to server, at a time the server also available on another side, so replay to the student immediately bested on student Id.



8.2 Chapter Quiz Module

A separate section of chapters with question and answers are managed by the system according to each student level. In which the system uses in to evaluate the student level for each chapter. The student level based too, though the subject material for each chapter.

IX. CONCLUSION

Intelligent Tutoring System is viewed as future's tutoring system and many studies accomplish in this area. When

Copyright to IJARCCE

represent expertise in the subject – matter domain the ITS they are compared to other systems on catching up with the classroom atmosphere, ITSs are quite successful and by relatively taking students place, they undertake the supporting duty for students. In computer assisted tutoring, student differences aren't taken into account.

> Transfer of learning is the application of skill, knowledge or understanding to resolve a novel problem or situation. Which happens when certain conditions are fulfilled research indicates that learning transfer is infrequent; most common when - cued, primed, and guided and has sought to clarify what it is, and how it might be promoted through instruction. A significant and long research history has also attempted to explicate the conditions under which transfer of learning might occur. Early research by Ruggeri, for example, found that the -level of attention^{||}. -Attitudes^{||}, -method of attack^{||}(or method for tackling a problem), a -search for new points of careful testing of hypothesis view. -a and -generalization were all valuable approaches for promoting transfer. To encourage transfer through teaching, Perkins and Salomon recommend aligning instruction with practice and assessment, and -bridging, or encouraging learners to reflect on past experiences or make connections between prior knowledge and current content.

The model developed in this work helps the tutor system to provide multiple topics to the student according to their levels and also helps the student to learn quicker and faster using this system by promoting and interaction with the learner and tutor. And as a main objective of learning, the level of the student is optimized in which they are enhanced to increase their learning curve with each level

REFERENCES

- Eugene charniat and Drew McDermot, -Introduction to [1] Artificial Intelligence ||, Addison Wesley, 1985.
- [2] Jean-Louis Ermine, -Expert Systems Theory and Practice||, Prentice-Hall of India Pvt. Ltd., 2001.
- [3] Modeling a Student's Behavior in a Tutorial - Like System Using Learning Automata, B.John Oommen, Fellow, IEEE, and M. khaled Hashem, IEEE April 2010.
- Richey, R.C, Reflections on the 2008 AECT Definitions of the [4] Field. TechTrends. 52(1) 24-25, 2008.
- Auto tutor: An Intelligent Tutoring System With Mixed-[5] Omotoatove Doalogue||, C.Graesser, fellow, IEEE, Patrick Chipman. Brian C. Haynes, and Andrew olney, Vol. 48. No. 4. November 2005.
- [6] S. Chakraborty, D. Roy, А. BasuDevelopment of Based Intelligent Tutoring ||, Knowledge Advanced Knowledge Based Systems: Model, Applications & Research (Eds. Sajja & Akerkar), Vol. 1, pp 74 - 100, 2010
- [7] F.S. Gharehchopogh, Z. A. Khalifelu, -Using Intelligent Tutoring Systems in Instruction and Education, 2nd International Conference on Education and Management Technology||, IPCSIT vol.13 (2011) and (2011) IACSIT Press, Singapore, pp. 250-254
- [8] S. Jacinto, J. M. Oliveira, An Ontology-Based Architecture for Intelligent Tutoring Systems, Interdisciplinary Studies in Computer Science 19(1), pp. 25-35, 2008
- [9] Walker, S., & Masterman, L., -Learning designs and the development of study skills ||: Reuse and community perspectives In J. Dalziel, C. Alexander, & J. Krajka (eds.), LAMS and

International Journal of Advanced Research in Computer and Communication Engineering



ICITCSA 2017

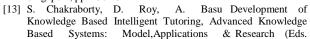
Pioneer College of Arts and Science, Coimbatore

Vol. 6, Special Issue 1, January 2017

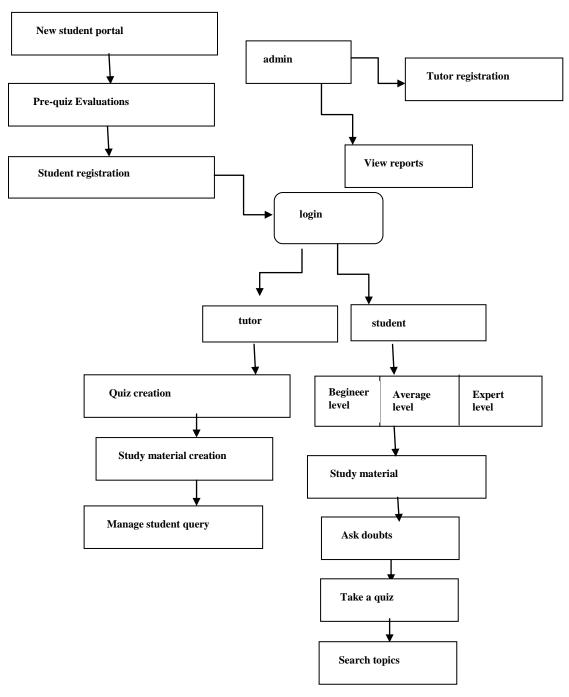
Learning Design (Vol.1). Nicosia: University of Nicosia Press, pp. 23-38,2010.

Technology, IPCSIT vol.13 (2011) and (2011) IACSIT Press, Singapore, pp. 250-254.

- [10] M. Ayop, K. Chaellappan, M. A. Nazlena, || Intelligent Tutoring Tool for Digital Logic Design Course||, In Proc. Of International Conference on Electrical and Electronic Technology (IEEE TENCON 2001), Singapore, Agusut 2001, pp. 19-22.
- [11] H.S. Nwana, Intelligent Tutoring Systems: An Overview, Artificial Intelligence Review, vol. 4, 1990, pp. 251-277.
- [12] F.S. Gharehchopogh, Z. A. Khalifelu, Using Intelligent Tutoring Systems in Instruction and Education, 2nd International Conference on Education and Management



Sajja & Akerkar), Vol. 1, pp 74-100, 2010.
[14] Farhad soleimanian Gharehchopogh and Zeynab Abbasi Khalifelu. Evaluation of Intelligent Tutoring Systems: Instruction and Education Approach (IJIMT Vol.2, No



Architecture of Intelligent Tutoring System for Teaching Java